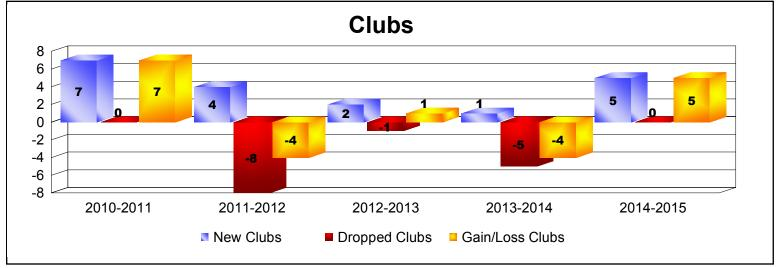
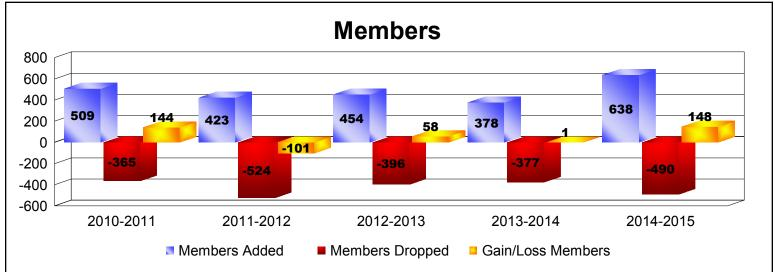
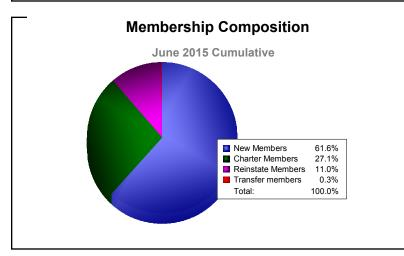
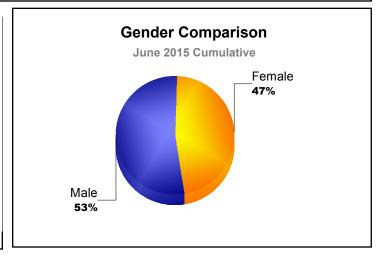
District H 1 As of June 2015 Cumulative

Year	New Clubs	Dropped Clubs	Gain/ Loss Clubs	New Members	Charter Members	Reinstate Members	Transfer Members	Total Member Added	Total Members Dropped	Gain/ Loss Members
2010-2011	7	0	7	241	195	63	10	509	-365	144
2011-2012	4	-8	-4	238	124	60	1	423	-524	-101
2012-2013	2	-1	1	363	52	33	6	454	-396	58
2013-2014	1	-5	-4	235	73	63	7	378	-377	1
2014-2015	5	0	5	393	173	70	2	638	-490	148
Average	4	-3	1	294	123	58	5	480	-430	50









MBR0065 Page 1 of 1 7/23/2015 9:08:14AM